Peter, Peter	PETER, PETER, PUMPKIN EATER
	Peter, Peter, Pumpkin Eater
	Wiggle your booty or twist your waist
	Had a friend he loved to greet.
	Reach out and shake the child's hand.
	Treated her with kind respect,
	Gently put your left arm on the child's right
	shoulder and demonstrate a kind touch.
P. 62	And in the morning hugged her neck.
	Move from this position to a gentle hug.
ConsciousDiscipline.com 800.842	2.2846 Conscious Discipline*



A wonderful woman lived in a shoe, *Hold child's hand and give a palm massage.* She had so many children

She knew exactly what to do.


Massage each finger on one hand as you say each word. She held them.

Fold thumb in and then fold the fingers over it like a fist She rocked them.

Cradle and rock the fist

And tucked them in bed.

"I love you, I love you," Is what she said. HUGS









Hot Cross Buns

Hot cross buns. Hot cross buns.

Clap your thighs with both hands, clap your hands together, then high 10. (2x)

One penny, two penny, hot cross buns. Both you and child hold right hand index fingers and touch them, then two fingers of left hand then repeat above.

Give them to your daughters, Give them to your sons. Use your right hand to shake the child's right hand, use your left hand to shake the child's left hand

One penny, two penny, hot cross buns.

Same as above

ConsciousDiscipline.com 800.842.2846

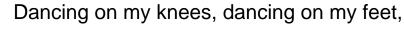







Someone's hands are up and Someone's hands are down.

Someone's hands are dancing all around the town.




- Dancing on my shoulders and dancing on my cheeks.
- (Repeat)





TWINKLE TWINKLE

Twinkle, twinkle, little star. Hold child's hands up high, touch fingers and twinkle What a wonderful child you are! Bring arms down to rest on each other's shoulders With bright eyes and nice round cheeks, Touch near child's eyes and cheeks Talented person from head to feet. Swing child's arms up to his head and down to his feet Twinkle, twinkle, little star, Twinkle fingers together again What a wonderful child you are! Smile and hug





Conscious Discipline

ConsciousDiscipline.com 800.842.2846




Creeping, creeping, creeping

Comes the little cat.

But the bunny with the long ears

Hops like that.

(Repeat)





Here's the Bunny



Here's the bunny with the ears so funny,


Here's the hole in the ground.

When a noise she hears

She picks up her ears.

And jumps in the hole in the ground.

ConsciousDiscipline.com 800.842.2846



onscious

Discipline

You walk and walk and walk and **STOP**. x2 You jump and jump and jump and **STOP**. X2 You skip and skip and skip and **STOP**. x2 You march and march and march and **STOP**. x2

Walk and Stop




HUMPTY DUMPTY

Humpty Dumpty sat on the wall. Adult makes wall with hands, child makes ages with each fist and rests it on the top of the wall.

Humpty Dumpty had a great fall. When the fist falls off, adult gently catches child's wrists.

All the Queen's horses, And all the King's men *Release the child's wrist and gently massage arms* Could put Humpty Together again.

Bring the child's hands together. Wrap your two hands securely around the child's. Bring your united hands up to the child's eye level, sharing a loving gaze while saying the last line.





Conscious

Discipline

ConsciousDiscipline.com 800.842.2846


GEORGIE PORGIE

Georgie Porgie (Margie Pargie), pudding and pie,

Move your shoulders up and down Gave his (her) friend a big high five. Give each other a gentle high five with both hands.

With his friend he (she) loved to play. *Hold your hands up and tackle each other's fingertips*

A gift of a smile he (her) gave each day. Smile warmly with a loving gaze that includes eye contact.





FIVE LITTLE BABIES

One little baby rocking in a tree, Two little babies looking at me. Three little babies crawling on the floor, Four little babies knocking on the door. Five little babies playing hide-and-seek. Don't look, don't look until I say...

"PEEK!"

ConsciousDiscipline.com 800.842.2846

Conscious Discipline

THREE NICE MICE

Three nice mice. Three nice mice.

Hold of three fingers on each hand touch with your partners three fingers on each hand

See how they care. See how they care.

Make goggles/binoculars with both hands and look at your partner They hold both hands and give a shake.

Hand shake with right hands continue holding and handshake with left hands

Smiling together good friends they make.

Continue holding hands swinging them lightly back and forth and smile

Then turning around for goodness' sake.

Release hands and turn around

Three nice mice. Three nice mice.






Little Miss Muffet

Little Miss Muffet Child and adult make fists with their right hands, touching them together Sat on her tuffet Adult holds up two fingers on her left hand and sits on chair created by her right fist. Eating her oatmeal today. Adult moves fingers to pretend she is eating Along came a spider With his left hand, the child wiggles his fingers like a spider and sneaks up on the adults eating fingers. Who sat down beside her The spider sits down beside the eating fingers And said, "Have a good day!" Shake hands

ConsciousDiscipline.com 800.842.2846



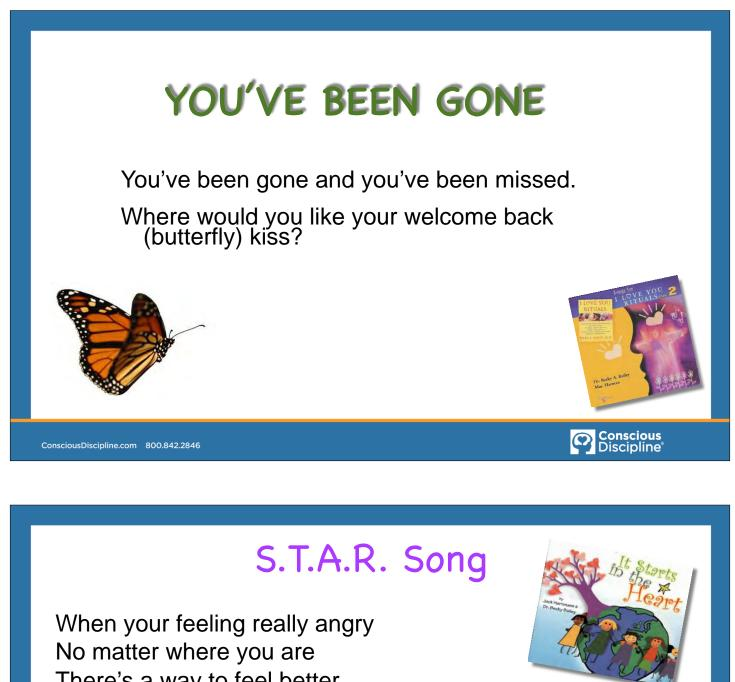


I wish you well. I wish you well. All through the day today, I wish you well.

We wish you well. We wish you well. All through the day today, we wish you well.



Conscious Discipline



There's a way to feel better There's a way to be a S.T.A.R. With this one thing to remember You'll stop anger in its tracks.

Just stop, take a deep breath, and relax. Just stop, take a deep breath, and relax. Just stop, take a deep breath, and relax.





MY SCHOOL FAMILY

This is my school family (3x) Now WAVE TO A FRIEND. Wave to a friend (boom, boom, boom)

This is my school family (3x) SHAKE HANDS WITH A FRIEND. Shake hands with a friend (boom, boom, boom) WAVE TO A FRIEND (boom, boom, boom)

PINKY HUG WITH A FRIEND HIGH FIVE WITH A FRIEND

ConsciousDiscipline.com 800.842.2846





Conscious Discipline

That was helpful. You helped somebody today. That was helpful. You helped to make a better way.

You picked up the toys, so no one would fall. That was helpful. You used your big voice so your friends could learn. That was helpful. You held the door open so we could walk in. That was helpful. You shared a marker so your friend could draw.


That was helpful.



GET READY

Good morning, good morning Let's get ready the brain smart way Good morning, good morning Get ready to start the day

Get your hands ready -- shake, shake Get your arms ready -- stretch, stretch Get your brain ready -- cross, cross Get your focus ready -- breathe, breathe





Safe and Calm

Lie down or sit in a comfortable position. Slowly close your eyes. Let your arms gently relax by your side or in your lap. Notice your breath flowing in and out. Each breath says, I am safe and I am calm.

I am safe and I am calm.





ConsciousDiscipline.com 800.842.2846

Wadlee Atcha

Slap your knees (2x) and clap your hands (2x) That's a wadlee atcha.
Snap your right hand, (2x) then your left (2x) That's a wadlee atcha.
Grab your nose with your right hand, then grab your right ear with your left.
Grab your nose with your left hand, then grab your left ear with your right.
That's dood-ly doo, dood-ly doo.
Wadlee atcha. Wadlee atcha. Dood-ly doo, dood-ly doo.



It's a simple little song, there's not much to it. All you gotta do is dood-ly do it. I like the rest but the part I like the best, is dood-ly doing it faster!

ConsciousDiscipline.com 800.842.2846



IN EVERY ONE OF US

It's in every one of us to be wise. Find your heart. Open up both your eyes. We can all know everything, without ever knowing why. It's in every one of us, by and by. (Repeat)





ENCOURAGING WORDS

I've got encouraging words in my mind. (3x) And I can share them all with you. You can do it - is what I say. (3x) (Chorus) Way to go, you did it - is what I say. (3x) (Chorus) I wish you well - is what I say. (3x) (Chorus)



Conscious Discipline



ConsciousDiscipline.com 800.842.2846

Conscious Discipline® Tips

- I. The best exercise for the brain is exercise, create a structure for safe movement.
- 2. Create structure for sensory needs
- 3. With positive intent, choose to see avoidance as a call for help rather then a behavior to be punished
- 4. M.odel A.dd visuals P.ractice (MAP) personal routines for homework and directions
- 5. Start with "I've noticed..." "Have you noticed?" What can we do to help? How will we know it's working?

